

SunLine Transit Agency March 11, 2025

10:00 a.m. - 11 a.m.

AGENDA

ACCESS ADVISORY COMMITTEE

Wellness Room 32-505 Harry Oliver Trail, Thousand Palms, CA 92276

NOTICE TO THE PUBLIC

In compliance with the Brown Act, agenda materials distributed to the Board 72 hours or less prior to the meeting, which are public records relating to open-session agenda items, will be available for inspection by members of the public prior to or at the meeting at SunLine Transit Agency's Administration Building, 32505 Harry Oliver Trail, Thousand Palms, CA 92276 and on the Agency's website, www.sunline.org.

In compliance with the Americans with Disabilities Act, Government Code Section 54954.2, and the Federal Transit Administration Title VI, please contact the Clerk of the Board at (760) 343-3456 if disability-related modification(s) and/or interpreter services are needed to participate in a Board meeting. Notification of at least 72 hours prior to the meeting time will assist staff in ensuring reasonable arrangements can be made to provide assistance at the meeting.

ITEM

RECOMMENDATION

- 1. CALL TO ORDER
- 2. FLAG SALUTE
- 3. ROLL CALL
- 4. FINALIZATION OF AGENDA
- 5. APPROVAL OF MINUTES

LINE TRANSIT AGENCY PAGE 2

<u>ITEM</u> <u>RECOMMENDATION</u>

6. PUBLIC COMMENTS

NON AGENDA ITEMS

Members of the public may comment on any matter. Please fill out the comment card prior to making public comment. After public comment cards are collected, the public comment portion will begin. Your name will be called when it is your turn to speak. Each person's comments are limited to three (3) minutes. Public comment cards will not continue to be collected throughout the meeting.

7. PRESENTATION

8. COMMITTEE MEMBER COMMENTS

9. COMMITTEE CORRESPONDENCE REPORTS

9a) Review Ridership for Fixed Route and SunDial SunLine Staff
December 2023-2024 and January 2024-2025

9b) Appeals Subcommittee Vacant

9c) Membership Subcommittee Jairho Urzua

9d) Evaluation of Services Subcommittee Desert Arc

9e) Legislative Subcommittee Edith Hernandez

10. NEW BUSINESS SunLine Staff

11. COMMUNITY UPDATES Open Forum

12. NEXT MEETING DATE – May 13, 2025 at 10:00 AM at:

SunLine's Wellness Room 32-505 Harry Oliver Trail Thousand Palms, CA 92276

13. ADJOURN

SUNLINE TRANSIT AGENCY ACCESS Advisory Committee Meeting - MINUTES January 14, 2025

MINUTES

ACCESS Advisory Committee Meeting January 14, 2025

ACCESS Advisory Meeting was held at 10:00 AM on Tuesday, January 14, 2025, in the Wellness Room at SunLine Transit Agency, 32-505 Harry Oliver Trail, Thousand Palms, CA 92276

1. CALL TO ORDER

The meeting was called to order at 10:00 AM by Chairperson Colleen Evans.

2. FLAG SALUTE

Assistant Transit Planner, Anna Dan, led the pledge of allegiance.

3. ROLL CALL

Committee Members Present:

Colleen Evans, Chair – Coachella Valley Transit Rider
Felice Chiapperini, Vice-Chair – Community Development Specialist
Desert Oasis Healthcare
Leslie Quinones – Director of Disabled Students Programs and Services College of the Desert

4. FINALIZATION OF AGENDA

No changes to the agenda.

5. APPROVAL OF THE MINUTES

A motion to approve the November minutes was made by Felice Chiapperini and seconded by Leslie Quinones.

6. PUBLIC COMMENTS

No public comments were provided.

7. PRESENTATION

7a) Public Transit – Human Services Coordinated Plan Updated

 A presentation was provided by Dennis Brooks, AMMA Transit Planning, and Eric DeHate, RCTC.

8. COMMITTEE MEMBER COMMENTS

Committee member comments were made by:

• Felice Chiapperini, Vice-Chair

9. COMMITTEE CORRESPONDENCE REPORTS

9a) Review Ridership in October 2024 and November 2024

A presentation was provided by Isaac Rodriguez, Planning Manager, and Anthony Parham, Paratransit Operations Manager, on the Fixed Route and Paratransit Services.

9b) Appeals Subcommittee

No appeals pending at this time.

9c) Membership Subcommittee

 Vice Chair Chiapperini made a motion to recommend the new member application from Abdelhak Bouzroud, Palm Springs Unified District Transportation Coordinator. The motion was seconded by Leslie Quinones.

9d) Evaluation of Services Subcommittee

No appeals pending at this time.

9e) Legislative Subcommittee

No reports were provided.

10. NEW BUSINESS

No new business.

11. COMMUNITY UPDATES

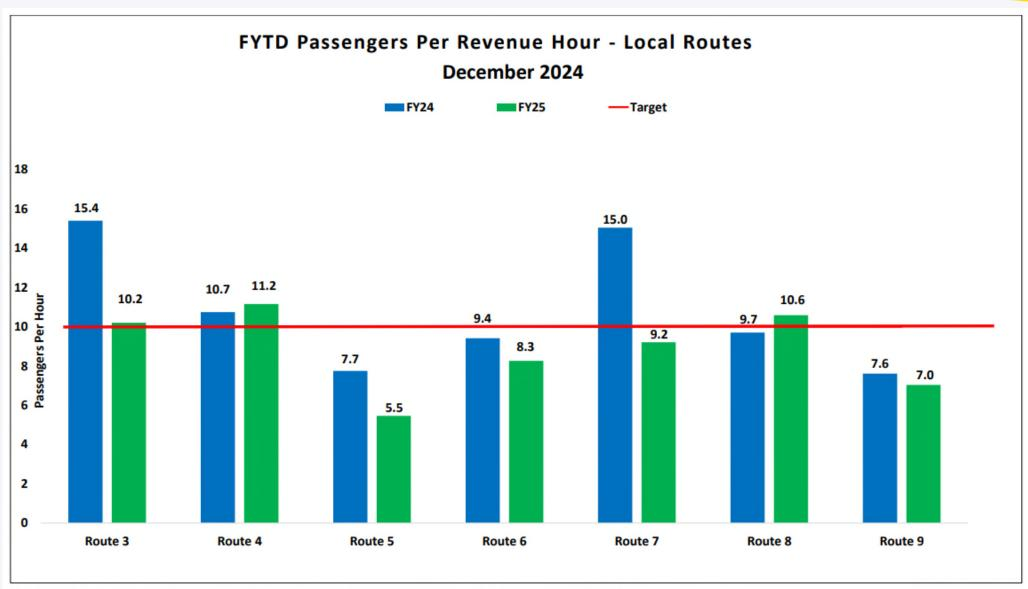
• No community updates.

12. NEXT MEETING DATE:

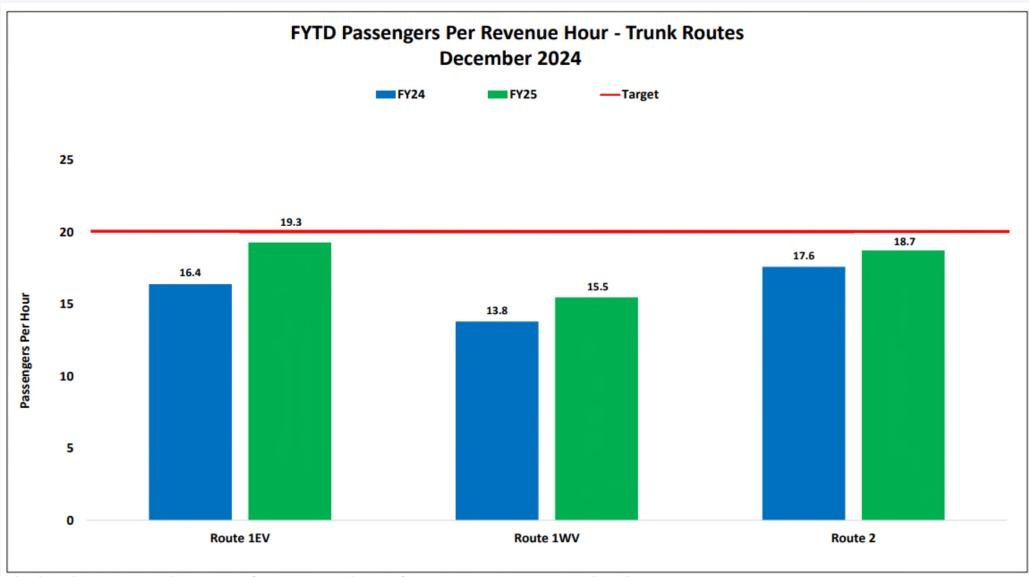
March 11, 2025 at 10:00 AM SunLine's Wellness Room 32-505 Harry Oliver Trail Thousand Palms, CA 92276

13. ADJOURNMENT

The ACCESS Advisory Committee meeting adjourned at 11:02 AM.



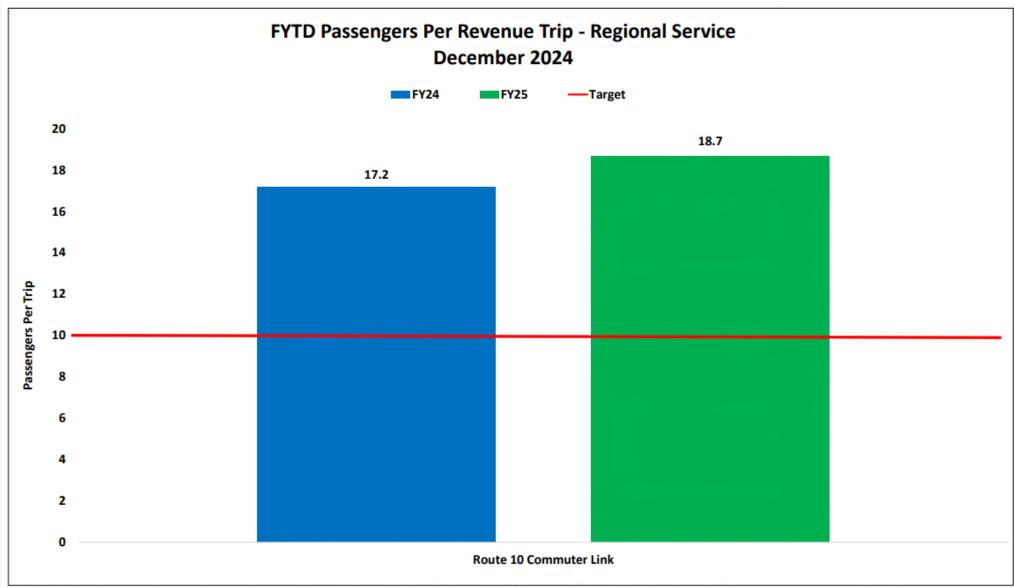
The chart above represents the system performance on local routes for Passengers Per Revenue Hour (PPRH). The target for local fixed routes is 10 PPRH. The FY25 goal is based on the Board approved Service Standards Policy (B-190613). Local routes are secondary routes that connect to the trunk routes and supplement the SunBus network.



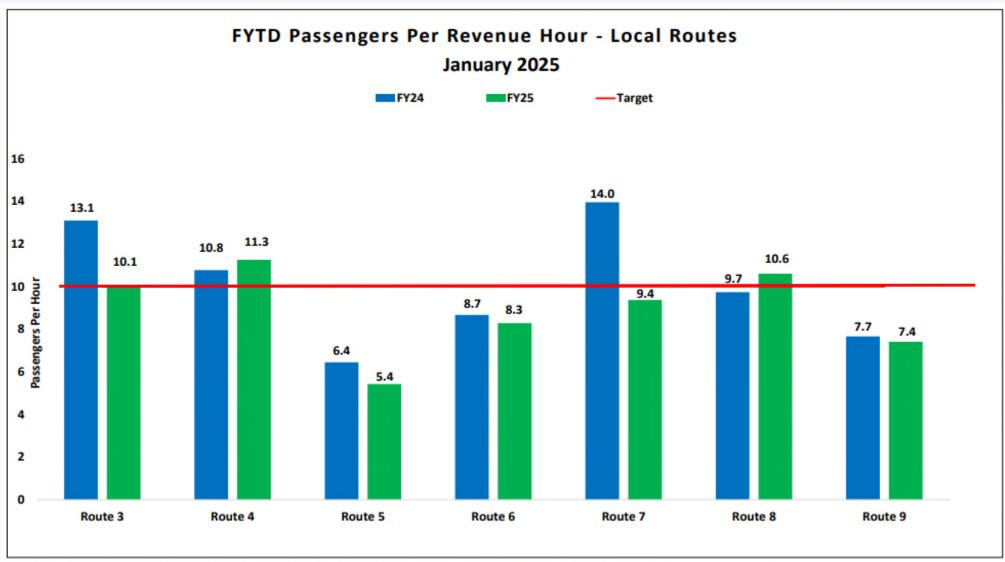
The chart above represents the system performance on trunk routes for Passengers Per Revenue Hour (PPRH).

The target for trunk routes is 20 PPRH. The FY25 goal is based on the Board approved Service Standards Policy (B-190613).

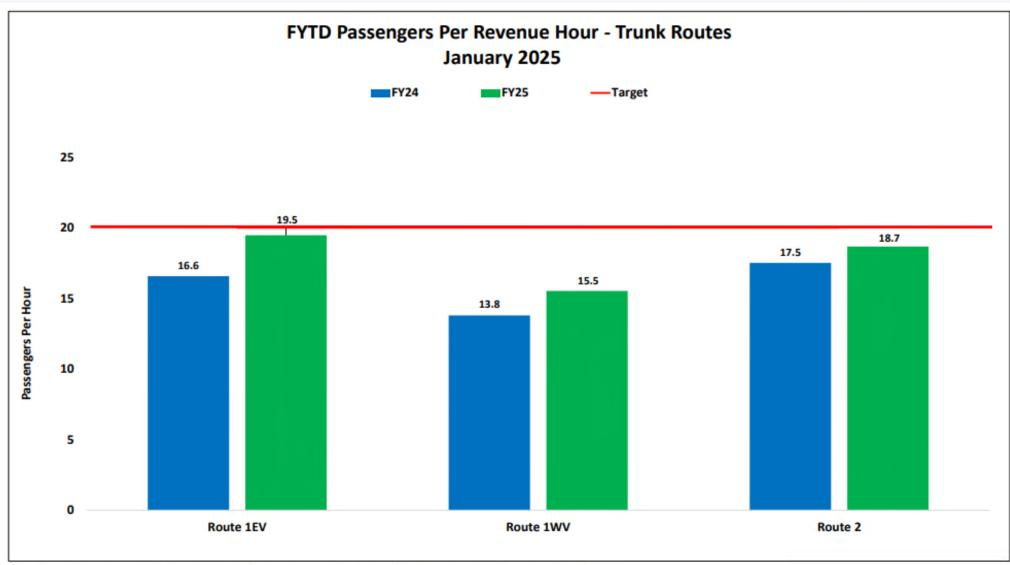
Trunk routes are highly traveled corridors serving a variety of trip purposes and connect a variety of regional destinations.



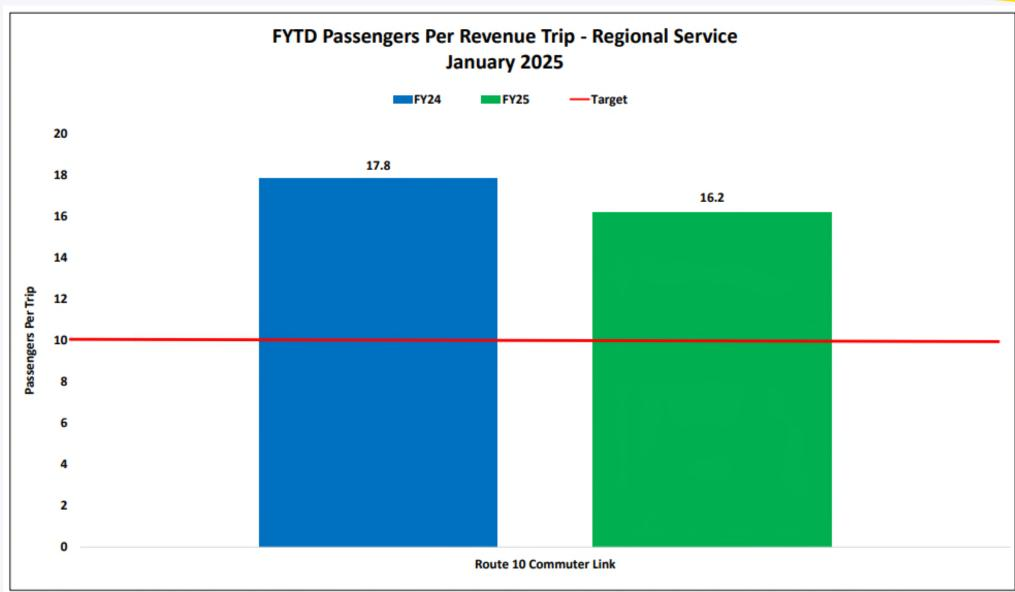
The chart above represents the system performance target for regional service on the 10 Commuter Link which is based on Passengers Per Revenue Trip (PPRT). The target for regional service is 10 PPRT. The FY25 goal is based on the Board approved Service Standards Policy (B-190613).



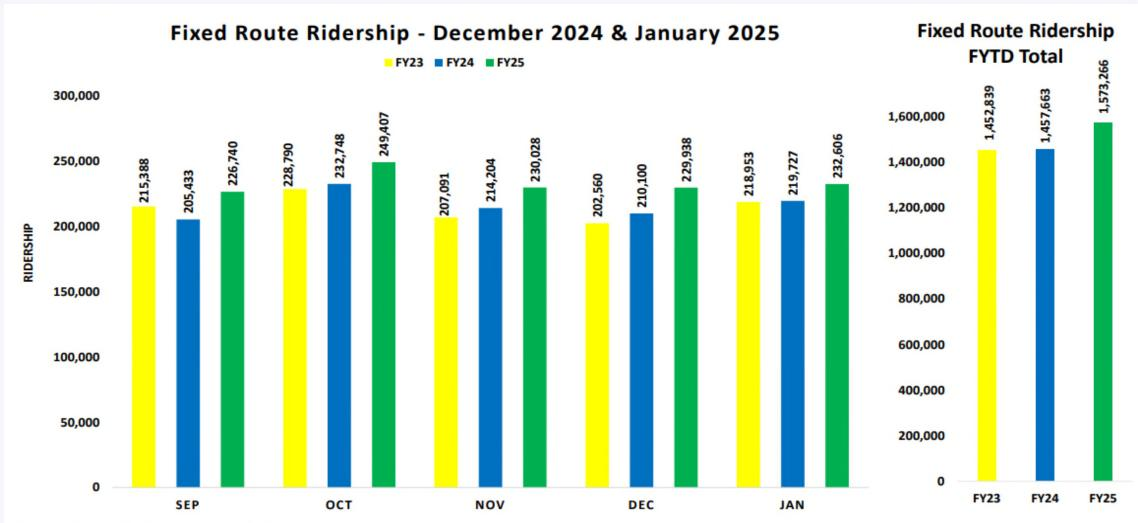
The chart above represents the system performance on local routes for Passengers Per Revenue Hour (PPRH). The target for local fixed routes is 10 PPRH. The FY25 goal is based on the Board approved Service Standards Policy (B-190613). Local routes are secondary routes that connect to the trunk routes and supplement the SunBus network.



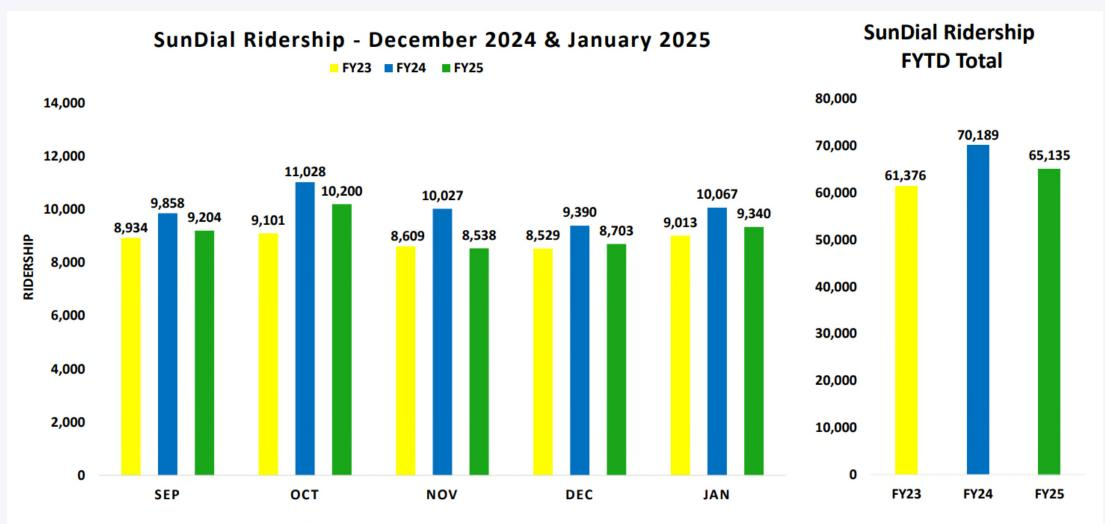
The chart above represents the system performance on trunk routes for Passengers Per Revenue Hour (PPRH). The target for trunk routes is 20 PPRH. The FY25 goal is based on the Board approved Service Standards Policy (B-190613). Trunk routes are highly traveled corridors serving a variety of trip purposes and connect a variety of regional destinations.



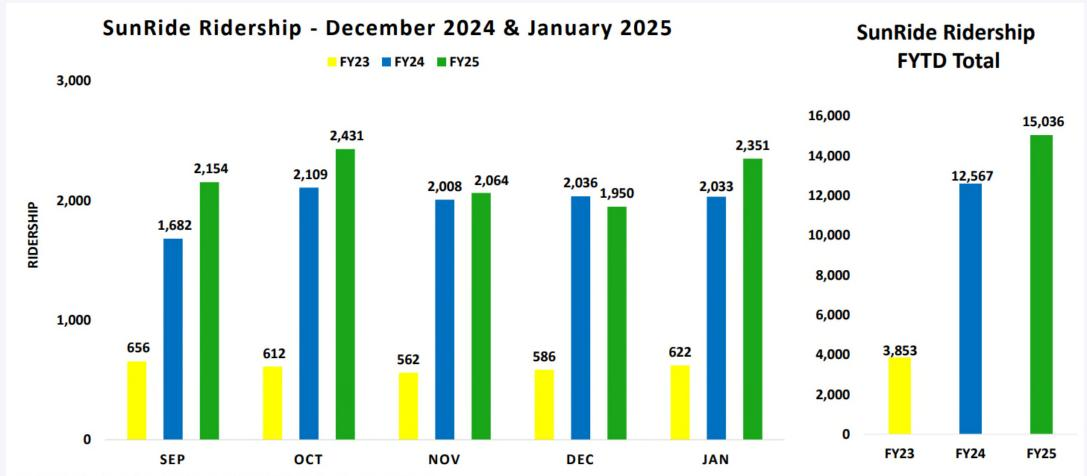
The chart above represents the system performance target for regional service on the 10 Commuter Link which is based on Passengers Per Revenue Trip (PPRT). The target for regional service is 10 PPRT. The FY25 goal is based on the Board approved Service Standards Policy (B-190613).



Ridership (or boardings) is the number of rides taken by passengers. Fixed route ridership counts are based on Unlinked Passenger Trips (UPT). Fixed route ridership is up 7.9% fiscal year to date.



Ridership (or boardings) is the number of rides taken by passengers. SunDial ridership is down 7.2% fiscal year to date.

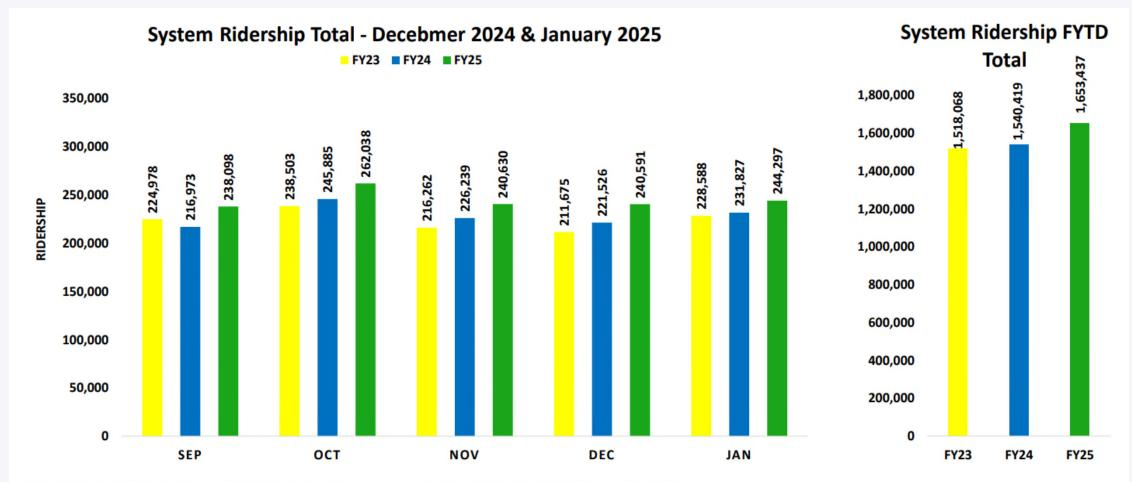


Ridership (or boardings) is the number of rides taken by passengers.

SunRide is a microtransit service that is available in seven (7) Coachella Valley zones.

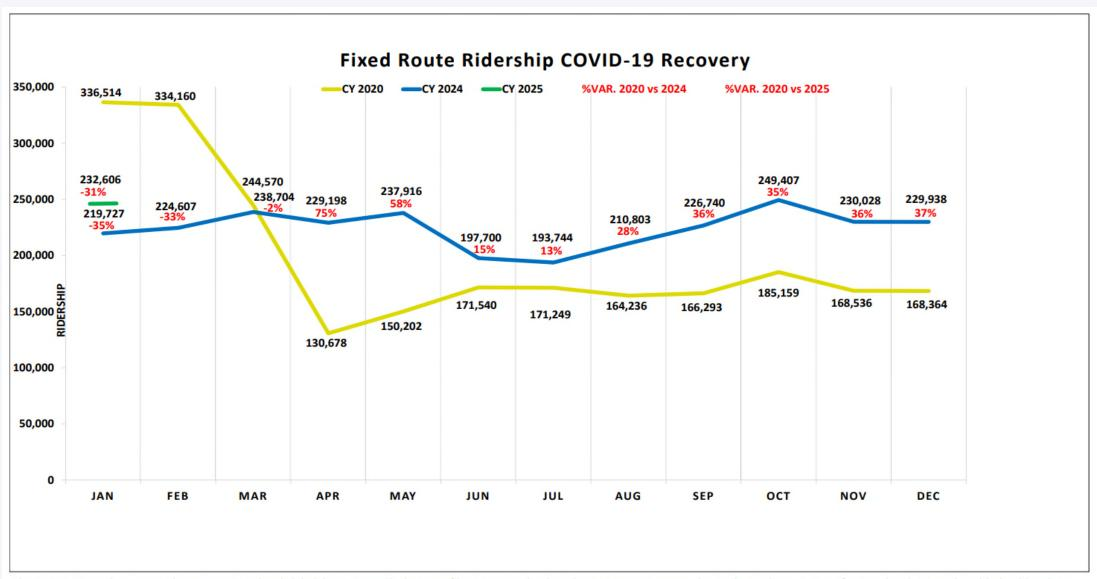
Riders can connect to the fixed route network or to any destination along a fixed route network in the designated zone.

Riders use this service with a smartphone app, SunRide, which will call for a SunRide vehicle to pick them up at a destination within the designated zones and/or bus stops. SunRide pilot program launched on January 4, 2021.



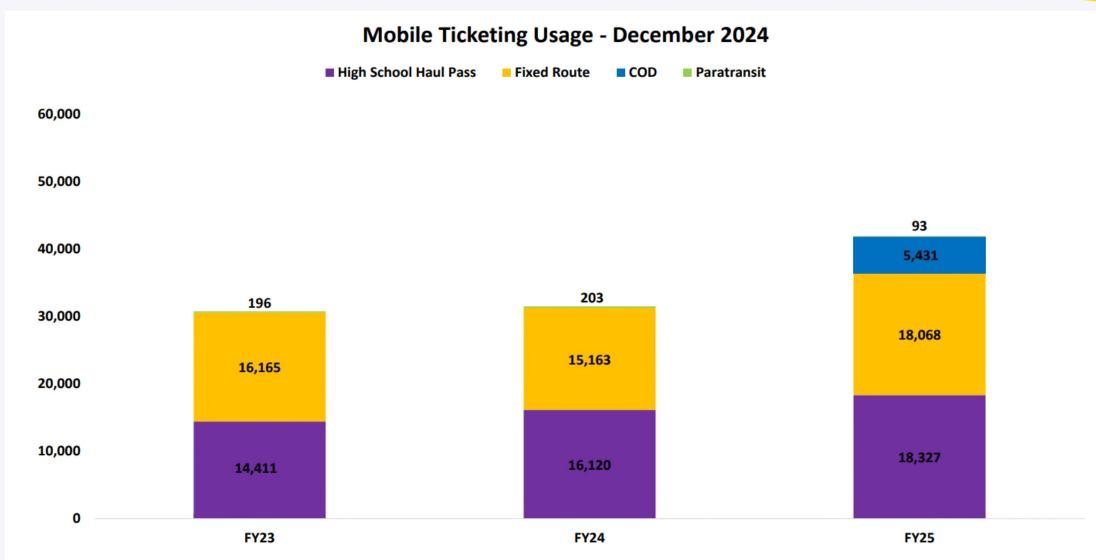
Ridership (or boardings) is the number of rides taken by passengers using Fixed Route, SunDial, SolVan and SunRide. Ridership counts are based on Unlinked Passenger Trips (UPT).

System Ridership Total is up 7.3% fiscal year to date.



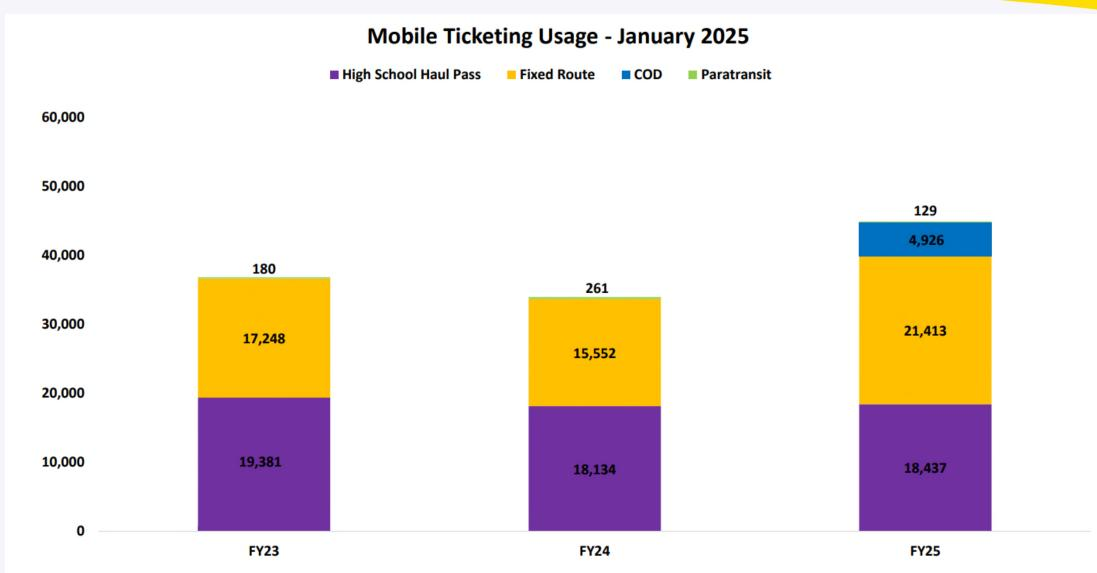
The COVID-19 pandemic caused a major national and global disruption with closures of businesses, schools and entertainment venues due to the implementation of national and statewide public health policies. Variances are in red close to their corresponding ridership number. 2024 and 2025 are referring to the baseline of 2020.

CY 2020 will remain on the chart since it is the baseline needed to compare ridership recovery for CY 2024 & CY 2025. CY 2021/2022/2023 have been removed to reflect the two (2) most recent years in recovery.



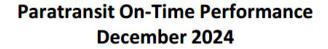
This chart represents all monthly mobile ticketing usage by catergory based on the Token Transit app data.

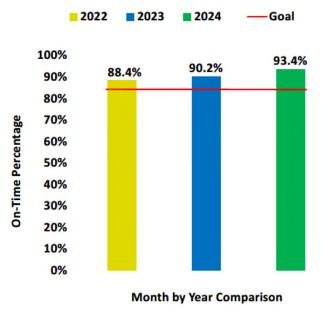
The total for December 2024 includes the following passes used through Token Transit: High School Haul Pass, COD Haul Pass, Fixed Route and Paratransit.



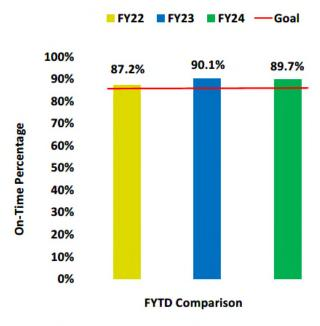
This chart represents all monthly mobile ticketing usage by catergory based on the Token Transit app data.

The total for January 2025 includes the following passes used through Token Transit: High School Haul Pass, COD Haul Pass, Fixed Route and Paratransit.





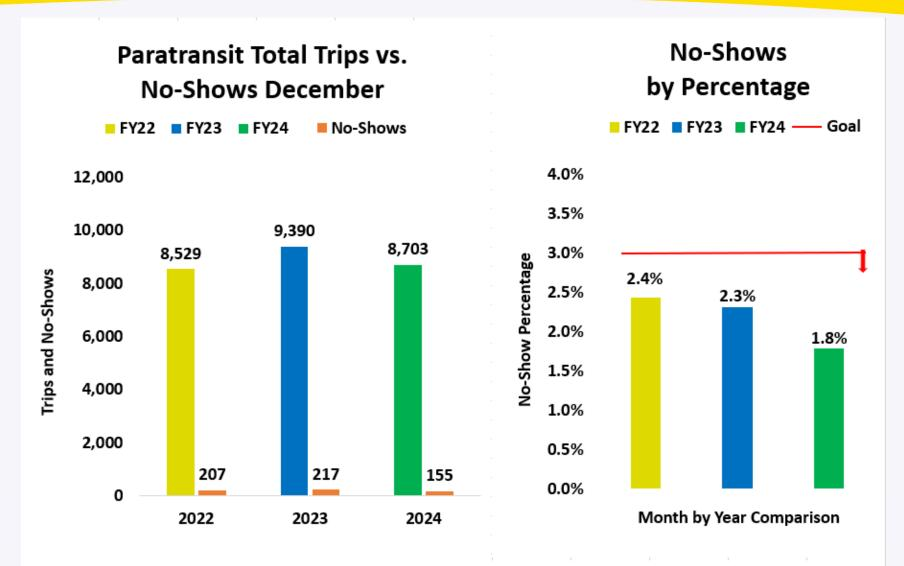
On-Time Performance FYTD



On-Time: When the rider is picked up within 30 minutes of the scheduled pick-up time.

Goal: The Agency established on-time performance goal is 85%.

FTA expects transit agencies to document and analyze on-time performance. Analyzing on-time performance enables agencies to make appropriate operational changes when performance falls below an established standard.

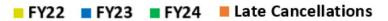


Trip: A one-way trip booked by the rider. A round trip is counted as two (2) trips.

No-Show: A ride for which an authorized ADA paratransit service vehicle arrives at the designated pick-up time and location and waits the required five (5) minute period while the rider is not present to board the vehicle.

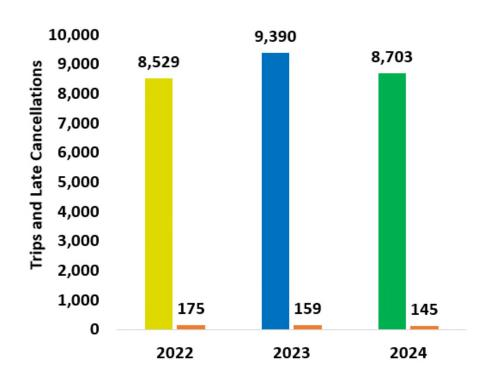
Goal for no-shows: 3% or below.

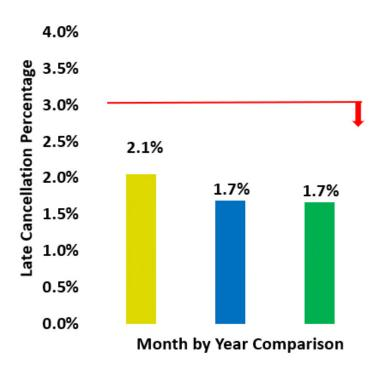
Paratransit Total Trips vs. Late Cancellations December



Late Cancellations by Percentage





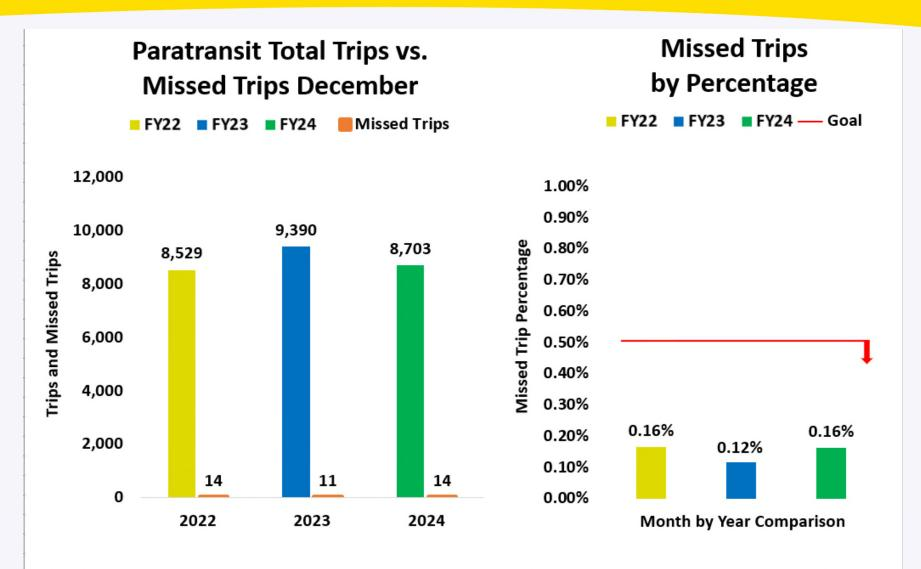


Trip: A one-way trip booked by the rider. A round trip is counted as two (2) trips.

Late Cancellation: A trip for which a rider cancels two (2) hours or less before the scheduled pick-up time.

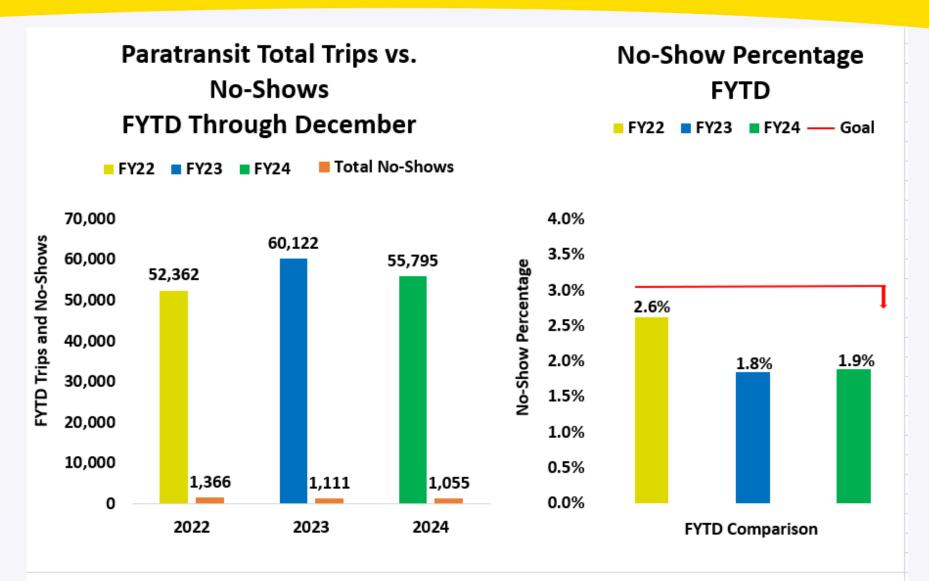
Goal for Late Cancellations: 3% or below.

Total Trips: Total one-way trips completed.



Missed Trip: A trip is considered missed by the Agency when the vehicle arrives outside of the pick-up window and the rider does not take the trip. Similarly, if a vehicle arrives before the beginning of the pick-up window and the rider does not board and the vehicle departs, it is a missed trip.

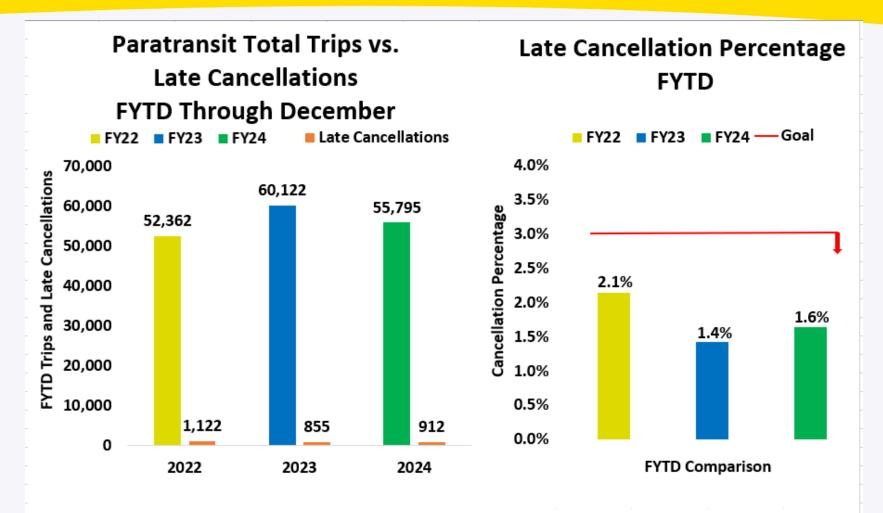
Goal for Missed Trips: 0.50% or below, which is the industry standard for missed trips.



Trip: A one-way trip booked by the rider. A round trip is counted as two (2) trips.

No-Show: A trip where an authorized ADA paratransit service vehicle arrives at the designated pick-up location, waits the required five (5) minute period while the rider is not present to board the vehicle.

Goal for No-Shows: 3% or below.

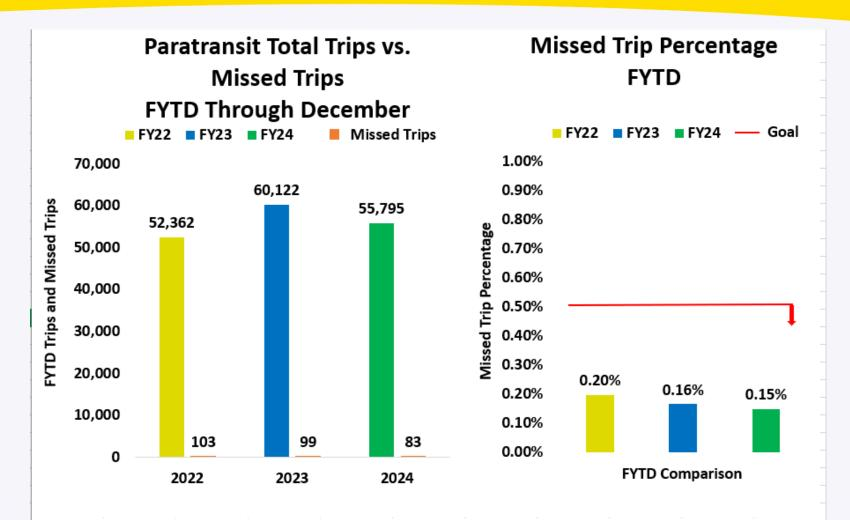


Trip: A one-way trip booked by the rider. A round trip is counted as two (2) trips.

Late Cancellation: A trip for which a rider does not cancel within two (2) hours before the scheduled pick-up time.

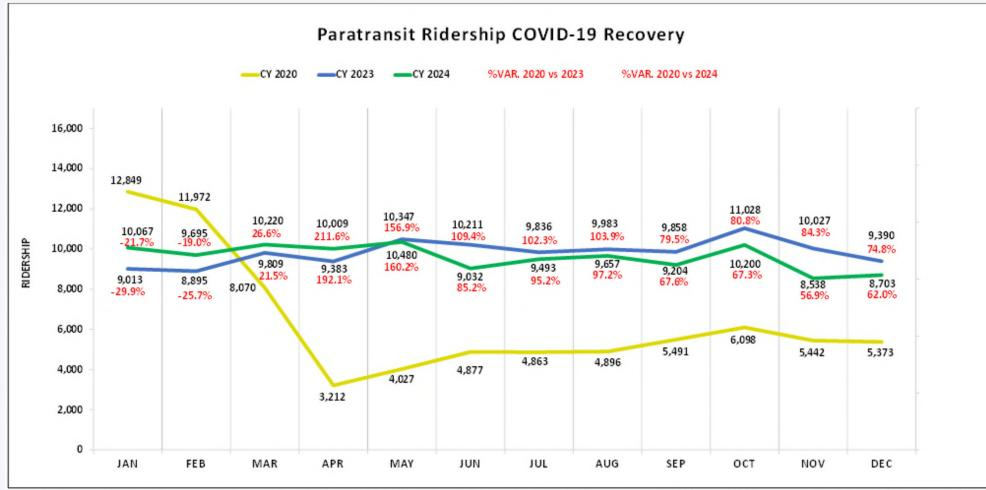
Goal for Late Cancellations: 3% or below.

Total Trips: Total one-way trips completed.



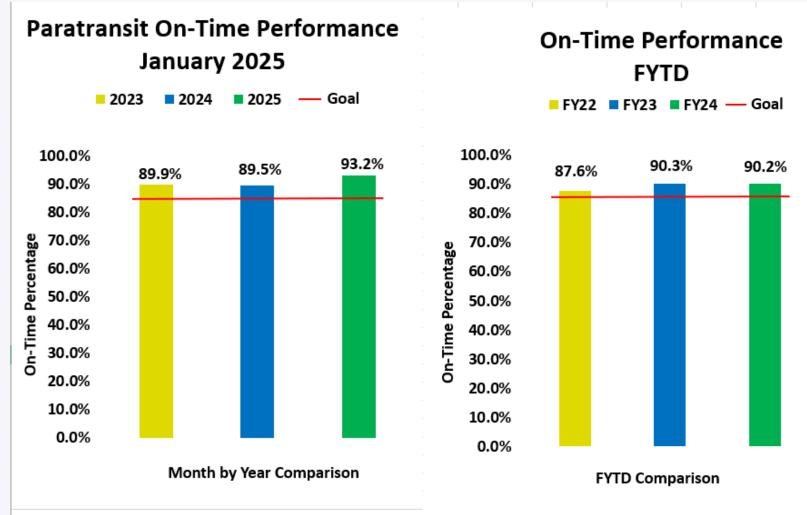
Missed Trip: A trip is considered missed by the Agency when the vehicle arrives outside of the pick-up window and the rider does not take the trip. Similarly, if a vehicle arrives early, before the beginning of the pick-up window and the rider does not board and the vehicle departs, it is a missed trip.

Goal for Missed Trips: 0.50% or below, which is the industry standard for missed trips.



Beginning January 2022, instead of comparing the ridership to the 2019 pre COVID-19 levels, we will be moving forward with comparing from 2020 and 2024. Variances are in red close to their corresponding ridership number. 2023 and 2024 are referring to the baseline of 2020. January 2020 and February 2020 show pre-pandemic COVID-19 ridership numbers.

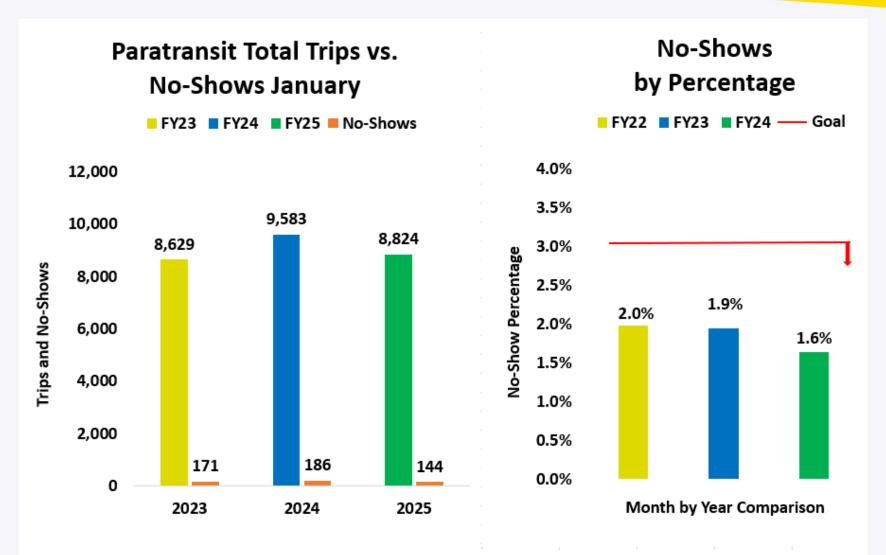
CY 2021 has been removed to reflect the two (2) most recent years in recovery. CY 2020 will remain on the chart since it is the baseline needed to compare ridership recovery for CY 2023 & CY 2024. The chart displays a consistent increase in ridership each year, which can be attributed to more businesses, schools, and institutions returning to regular services.



On-Time: When the rider is picked up within 30 minutes of the scheduled pick-up time.

Goal: The Agency established on-time performance goal is 85%.

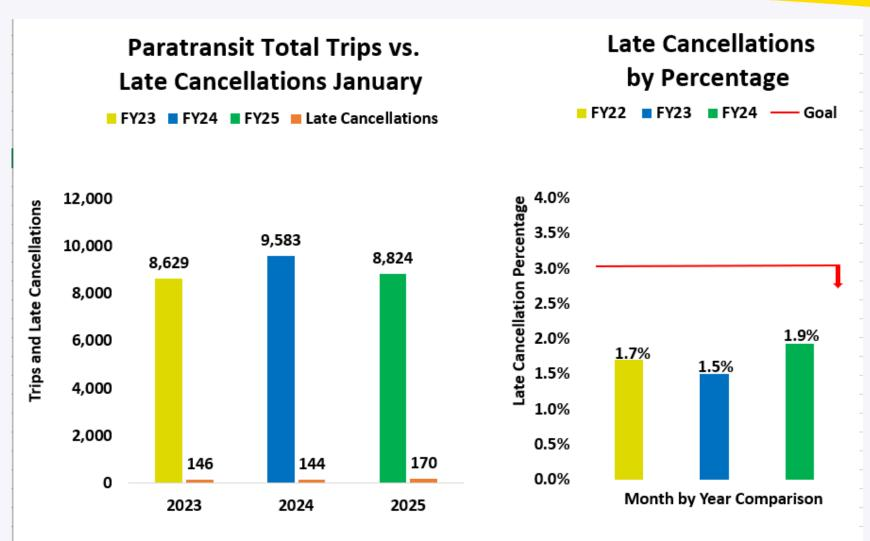
FTA expects transit agencies to document and analyze on-time performance. Analyzing on-time performance enables agencies to make appropriate operational changes when performance falls below an established standard.



Trip: A one-way trip booked by the rider. A round trip is counted as two (2) trips.

No-Show: A ride for which an authorized ADA paratransit service vehicle arrives at the designated pick-up time and location and waits the required five (5) minute period while the rider is not present to board the vehicle.

Goal for no-shows: 3% or below.

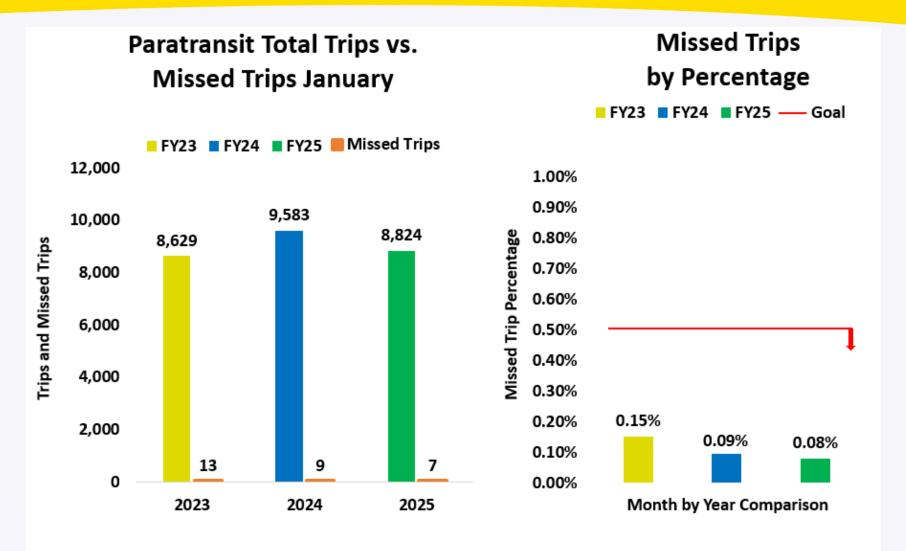


Trip: A one-way trip booked by the rider. A round trip is counted as two (2) trips.

Late Cancellation: A trip for which a rider cancels two (2) hours or less before the scheduled pick-up time.

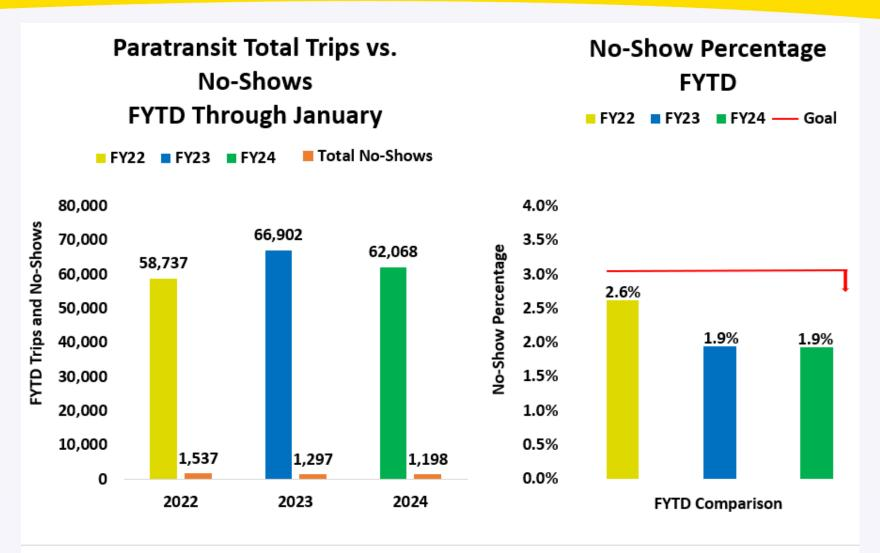
Goal for Late Cancellations: 3% or below.

Total Trips: Total one-way trips completed.



Missed Trip: A trip is considered missed by the Agency when the vehicle arrives outside of the pick-up window and the rider does not take the trip. Similarly, if a vehicle arrives before the beginning of the pick-up window and the rider does not board and the vehicle departs, it is a missed trip.

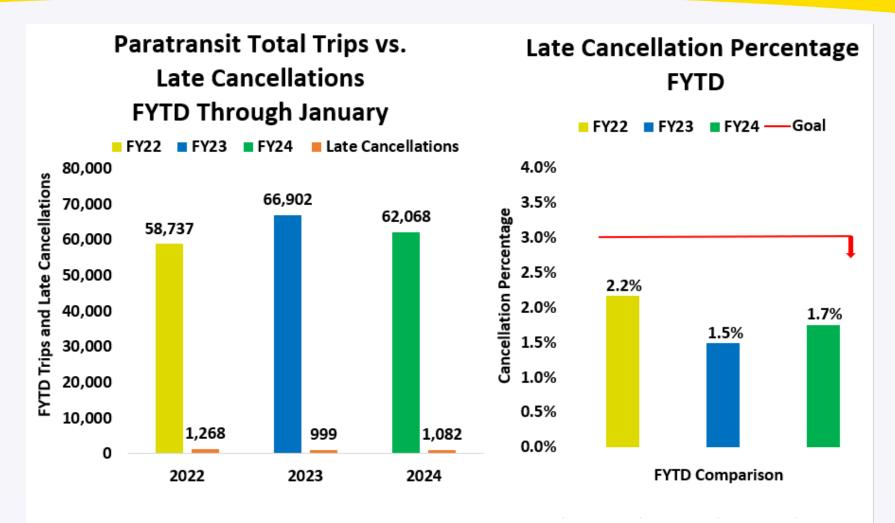
Goal for Missed Trips: 0.50% or below, which is the industry standard for missed trips.



Trip: A one-way trip booked by the rider. A round trip is counted as two (2) trips.

No-Show: A trip where an authorized ADA paratransit service vehicle arrives at the designated pick-up location, waits the required five (5) minute period while the rider is not present to board the vehicle.

Goal for No-Shows: 3% or below.

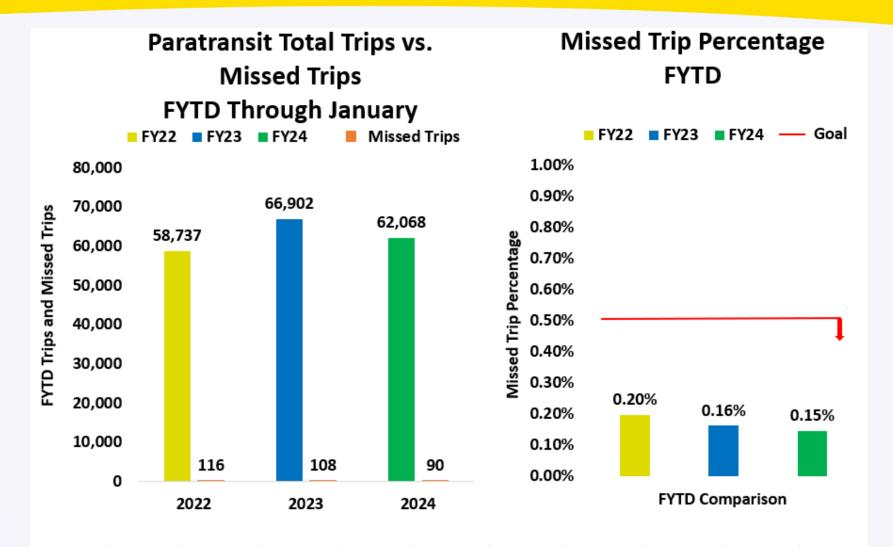


Trip: A one-way trip booked by the rider. A round trip is counted as two (2) trips.

Late Cancellation: A trip for which a rider does not cancel within two (2) hours before the scheduled pick-up time.

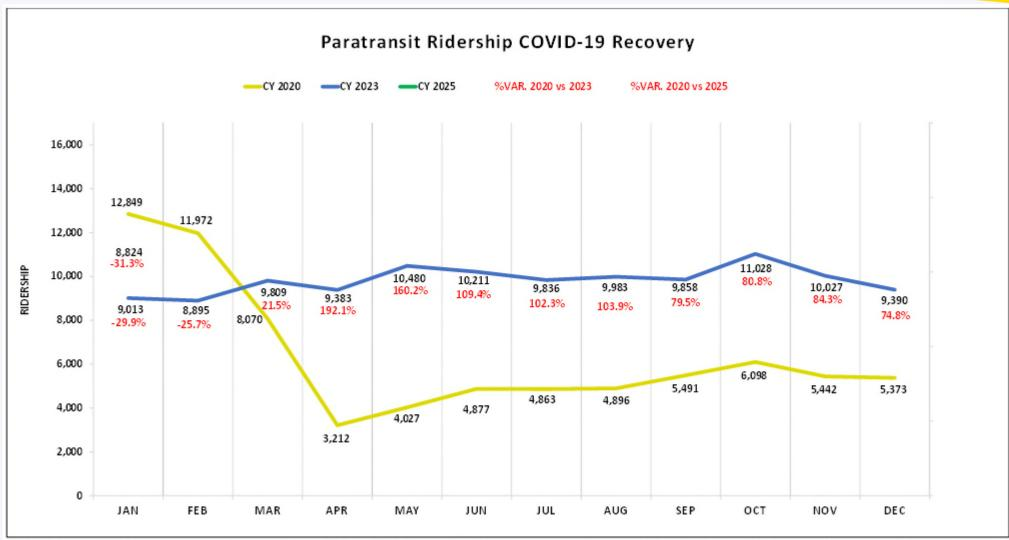
Goal for Late Cancellations: 3% or below.

Total Trips: Total one-way trips completed.



Missed Trip: A trip is considered missed by the Agency when the vehicle arrives outside of the pick-up window and the rider does not take the trip. Similarly, if a vehicle arrives early, before the beginning of the pick-up window and the rider does not board and the vehicle departs, it is a missed trip.

Goal for Missed Trips: 0.50% or below, which is the industry standard for missed trips.



Beginning January 2022, instead of comparing the ridership to the 2019 pre COVID-19 levels, we will be moving forward with comparing from 2020 and 2022. Variances are in red close to their corresponding ridership number. 2022 and 2023 are referring to the baseline of 2020. January 2020 and February 2020 show pre-pandemic COVID-19 ridership numbers.

CY 2021 has been removed to reflect the two (2) most recent years in recovery. CY 2020 will remain on the chart since it is the baseline needed to compare ridership recovery for CY 2022 & CY 2023.